

# mid continent<sub>®</sub>

# Enlightened<sup>™</sup> This is Mid Continent<sup>™</sup>

# Design Guide

# Welcome

# to the **Mid Continent Cabinetry**<sup>®</sup> **Design Guide**

Full of tips and inspiration, this design guide is your go-to companion during the exciting and, yes, sometimes overwhelming process that is home remodel. Browse the styles and finishes, organizational "sanity helpers", and attentiongrabbing wood hoods, and be reassured by the designer notes along the way.

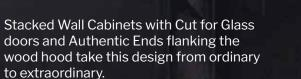
Mid Continent Cabinetry's powerful portfolio of cabinetry options will propel your vision of home from magazine clippings and Pinterest boards to a dream realized. You can count on Mid Continent Cabinetry - and on me - to deliver what will surely be your new favorite room.

Cheers to a beautiful home!

Your Mid Continents Cabinetry Designer



Stacked Wall Cabinets with Cut for Glass doors and Authentic Ends flanking the





# **Sue Frohling**

Kitchen and Bath Designer Fort Atkinson, WI

### Meet Sue!

Sue is a kitchen and bath designer born-and-raised in Wisconsin. Her favorite thing to do? Spend time with her granddaughter.

### Tell us, Sue, how long have you been designing?

I have been in the construction industry for many years, from plumbing to new home construction. I am somewhat new to kitchen and bath design with about three years experience.

### What are some of your favorite features of Mid Continent?

Mid Continent is a great brand choice when it comes to both guality and price. This line fulfills the needs of most of my client base. In particular, the standard soft close doors and drawers is a favorite feature as well as the specialty cabinets. The customer service team is always there for me and my clients, both before and after the sale.



# Designer Spotlight

## We loved both designs - kitchen and bath - that you shared with us. Were they for the same client?

Yes, this kitchen and bath are in the same home. I included everything the customer was looking for (and then some in the master bathroom). I also did a bit of custom design on the back of the island that really finished the kitchen off nicely.

### Do you have any design tips or tricks that you'd like to share?

I take my role as my client's design partner very seriously. appreciate that most of my clients begin the design journey without an understanding of what is even possible. Asking them the right questions and educating them on what is available is the secret to success in creating a kitchen or bath design that they will love now and for a long time to come. That's what all my clients deserve!

We agree, Sue! Kudos to you for being such a great design partner and we can't wait to see what you design next!



# Enlightened." This is Mid Continent."

Mid Continent Cabinetry<sup>®</sup> offers different series to meet a variety of needs. Your designer will help you determine which is the right fit for you and your design.

To understand what is available in each series, look for the icons throughout this design guide.

### PIVOT<sup>™</sup> SERIES

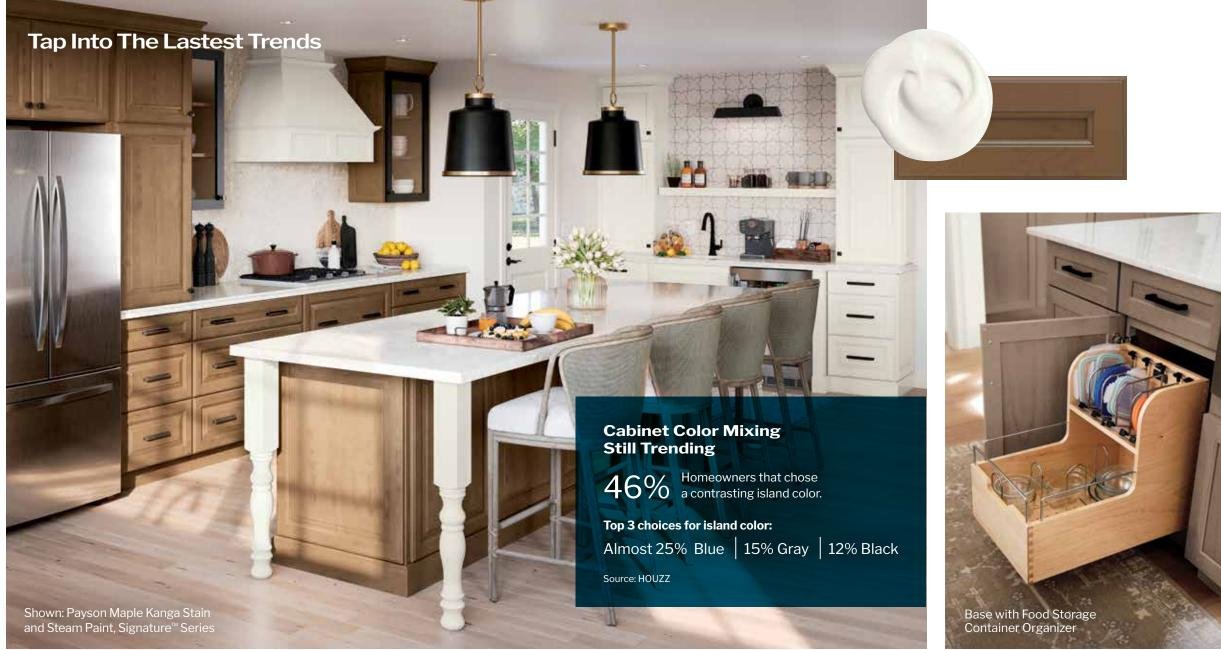
A great entryway into Mid Continent Cabinetry, the Pivot<sup>™</sup> Series offers all the essentials to create a beautiful design.

# **SIGNATURE<sup>™</sup> SERIES**

When your project calls for additional nuance like storage, organizational features and additional touches - step up to Signature<sup>™</sup> Series.

# **Inside This Design Guide**

- Designer Spotlight 1
- 2 Tap Into The Latest Trends
- Style With Staying Power 4
- 12 Just The Right Finish
- 24 Organizational Overhaul
- Wood Hoods That Impress 28
- Personalize With Accessories 30



### Top 3 Most Requested Functional Designs\*

- Customized Storage Solutions (like the biometric security drawer shown below)
- Multi-Functional Islands
- Open Configurations





### **Must-Have Features Respond** to Small-appliance Trend\*

Appliance garages, like the one shown to the left, are key in concealing steamers, air-fryers and slow-cooking appliances.

Food Storage Container Organizer, shown above, puts meal prep at your fingertips.

# Avoid Regret\*\*...

Kitchen aspects for which homeowners most regret not splurging. 33% Made kitchen larger 26% Cabinets 25% Pantry 24% Storage/organization

\* 2023/2024 MasterBrand Cabinetry Trends Report \*\* Source: RICKI - 2023 Remodelers 360



# Ready, Set, Style.

Selecting a drawer and door style is a great place to get started. From a straight-forward Shaker to an intricately detailed design style, Mid Continent Cabinetry® has what you need.

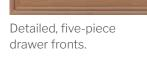
# Things To Consider When Shopping Styles:

Select the one that aligns with your vision.





Clean, smooth slab drawer fronts.





Full overlay drawer and door fronts will deliver seamless coverage of cabinet fronts.

Partial overlay allows each drawer and door to stand out on its own.



Cherry, maple, oak and more. The wood species you choose will effect the way your chosen wood stain or paint reads on the wood color and grain. With so many combinations to choose from, your designer can help further guide.



# **DESIGNER TIP:**

Does your design call for modern and minimal? Specialty laminate may be for you. See these sleek styles on page 22.

# **Full Overlay Door Styles**



Slim FO

S CMO

P CM0P

5-Piece Drawer Front



Slim FO Profiled Slab Drawer Front

> S CMO **P** CM0P



5-Piece Drawer Front

S CDHMOR

P CMOPP



Simple FO 5-Piece Narrow Rail Drawer Front

S CDHMR

Shown: Dapper Black and Icy Avalanche Paint, Pivot<sup>™</sup> Series

- Signature<sup>™</sup> Series Pivot<sup>™</sup> Series
- C Cherry MDF (H) Rustic Hickory (P) Painted Hardwood
- Maple 🕅 () Oak
- Rustic Alder L Laminate P PureStyle™



Glyndon 5-Piece Drawer Front S CMR



Glyndon Slab Drawer Front S CMR





Simple FO Slab Drawer Front S CDHMOR

P CMOPP



Paquette 5-Piece Drawer Front



# **Full Overlay Door Styles**



Jessup 5-Piece Drawer Front S CHMOR

Jessup Slab Drawer Front S CHMOR



Brawny FO\* 5-Piece Drawer Front S CDHMOR PCMPP



Brawny FO Slab Drawer Front S CDHMOR PCMPP



Jasper 5-Piece Drawer Front SCM

Jasper Profiled Slab Drawer Front SCM



Perry FO 5-Piece Drawer Front





Perry FO Slab Drawer Front

SCM PCMP



Dapper FO\* 5-Piece Drawer Front





Dapper FO Profiled Slab Drawer Front



Sanford

SCM

5-Piece Drawer Front



Sanford Slab Drawer Front SCM

- Signature<sup>™</sup> Series ⓒ Cherry Pivot<sup>™</sup> Series
- MDF
- Maple 🕅 () Oak (H) Rustic Hickory (P) Painted Hardwood
- Rustic Alder L Laminate PureStyle™



Danielson 5-Piece Drawer Front S CDM



Danielson Slab Drawer Front S CDM



Detailed FO 5-Piece Drawer Front

SCM PCMPP



Detailed FO Slab Drawer Front



# **Full Overlay Door Styles**







NEW

Berkley FO Slab Drawer Front **S** M PMP



Garland 5-Piece Drawer Front SCM



Garland Slab Drawer Front SCM



**Traditional FO** 5-Piece Drawer Front





**Traditional FO** Profiled Slab Drawer Front

**S** CM0 **P** CM0P



Windsor 5-Piece Drawer Front SCM



Windsor Slab Drawer Front SCM



Slab Drawer Front





Rohe Slab Drawer Front

SCM



Casey 5-Piece Drawer Front SCM



Casey Profiled Slab Drawer Front

SCM



Slab FO does it all - Available in stain, painted and laminate so you can have this great style any way you like it.

\* When Slab FO is selected in Painted Hardwood, the doors and drawer fronts will be constructed of medium density fiberboard (MDF) or high density fiberboard (HDF).

- Signature<sup>™</sup> Series Pivot<sup>™</sup> Series
- C Cherry MDF
- Maple 🕅 () Oak
- (H) Rustic Hickory (P) Painted Hardwood
- Rustic Alder L Laminate PureStyle™



Witten FO 5-Piece Drawer Front S CHMOR



Witten FO Slab Drawer Front S CHMOR



Healy 5-Piece Drawer Front S CHM



Healy Slab Drawer Front S CHM

# **Full Overlay Door Styles**





Stevenson FO 5-Piece Drawer Front SCM P CMP

Payson 5-Piece Drawer Front S CHMOR



Payson Slab Drawer Front S CHMOR



NEW

Celina 5-Piece Drawer Front SCM



Simple PO\*

S HMOR

P CMOPP

5-Piece Drawer Front



Simple PO Slab Drawer Front

S HMOR P CMOPP

# Full Overlay Aluminum Frame Door Accents



Aluminum Finish Clear Glass

Clear Glass



Aluminum Finish Frosted Glass



Black Powder Coat Finish



Brushed Stainless Finish Clear Glass



Brushed Stainless Finish Frosted Glass



# **DESIGNER TIP:**

Add interest and elevate your design with Aluminum Frame Door Accents.

Signature<sup>™</sup> Series



Traditional PO

S CMO

P CM0P

Profiled Slab Drawer Front



Witten PO Slab Drawer Front S CHMOR



- Signature<sup>™</sup> Series Pivot<sup>™</sup> Series
  - © Cherry MDF
- Maple 🕅 () Oak (H) Rustic Hickory (P) Painted Hardwood
- Rustic Alder L Laminate P PureStyle™



Slim PO Profiled Slab Drawer Front





Detailed PO Slab Drawer Front S CM





Berkley PO 5-Piece Drawer Front





Berkley PO Slab Drawer Front



# **Finishes**

### Just the right finish.

Year after year, white wins the popular vote in kitchen cabinet paint finish choice, and it may be the winning choice for you.

If that's the case, the real question is which white. After all, white isn't white. There are many shades and tints of white to choose from with Mid Continent Cabinetry. Work with your designer to find your right white.



00000

259237291



# **DESIGNER TIP:**

Prior to making a final decision, be sure to view the finish you select in your home in the lighting that your cabinets will experience and at different times of day. This will ensure you make a confident choice.

Daubs shown above: Coconut, Icy Avalanche, Steam, White and Brightest White

Please refer to door samples for a true representation of finish color.

This printed guide cannot be considered color accurate.

Shown: Perry FO Maple Brightest White, Signature<sup>™</sup> Series

-

Shown: Payson Maple Steam Paint, Signature<sup>™</sup> Series



# Cue the Color.

What if white isn't right for your design? You can go bold and choose a color for your full design or go with a dynamic two-tone design to create dimension. The two-tone concept can be done with two paint finishes or a paint and a stain.

These are some of our favorite finish combinations to inspire you!



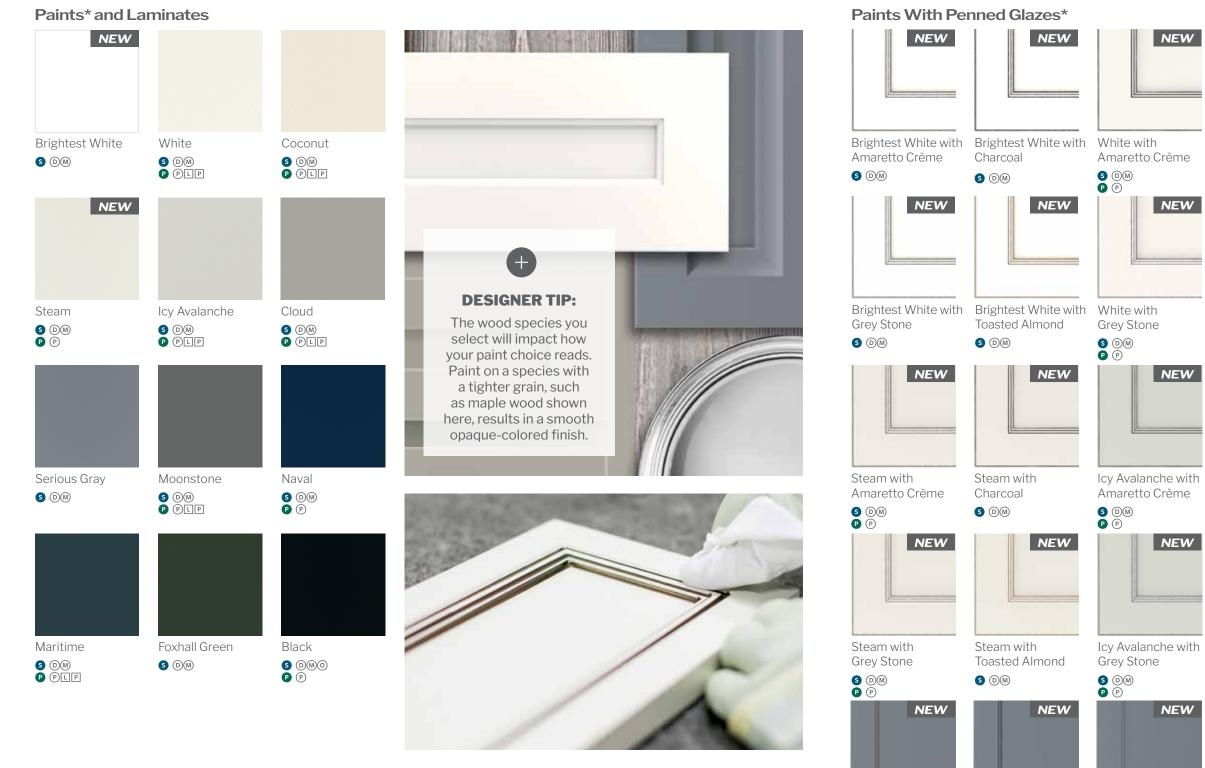
Maritime Paint & Morel Stain



Foxhall Green Paint & Colt Stain



Black Paint & Serious Gray Paint



# Top It Off With Glaze.

Glazes are just one more way to make your design uniquely yours and add character and depth to your cabinet design. Choose Penned Glaze for a concentrated glaze detail in the crevices of the cabinet drawer and door fronts.

\* The door and/or drawer front center panel on Maple painted doors may be constructed of Medium Density Fiberboard (MDF), except on the Windsor door style, or when Heirlooming is specified.

Signature<sup>™</sup> Series Pivot<sup>™</sup> Series

NEW

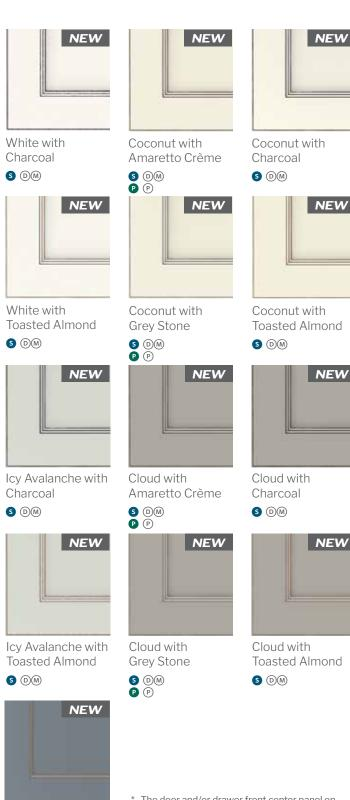
NEW

NEW

NEW

NEW

- C Cherry の MDF
- Maple 🕅 () Oak (H) Rustic Hickory (P) Painted Hardwood
- Rustic Alder L Laminate P PureStyle™



Serious Gray with

Grey Stone

S DM

Serious Gray with

Amaretto Crème

S DM

Serious Gray with

Charcoal

S DM

Serious Gray with Toasted Almond S DM

\* The door and/or drawer front center panel on Maple painted doors may be constructed of Medium Density Fiberboard (MDF), except on the Windsor door style, or when Heirlooming is specified.



Stains NEW Light Cattail Natural Sahara Kanga S CHMOR S CHMOR S CHO S CHMOR S CHMOR P M0 Buckskin Boardwalk Morel Seal Colt S CHMOR P CMO S CHMOR S(C(H)(M)(R))S CHMOR S CHMOR CMO P CM0 Thatch Titanium Storm Chocolate Tundra S CHMOR S(C)MO(R)S(C)H(M)O(R)S CHMOR **S** (C)(M)  $\mathbf{P}$   $\mathbf{C}$   $\mathbf{M}$   $\mathbf{O}$ P CM0

### **Stains with Penned Glazes**



NEW

S CHMR

S CHMR



NEW

NEW

NEW

Buckskin with Charcoal

S CHMR

Toasted Almond S CHMR

Buckskin with



Kanga with Kanga with Amaretto Crème Charcoal S CHMR

Toasted Almond S CHMR

Natural with


S CHMR

Thatch with

S CHMR

Toasted Almond

Toasted Almond



Amaretto Crème

P (M)

S CHMR


Cattail with

S CHMR


P (M)

Natural with

Charcoal



S CHMR



Toasted Almond S CHMR



- Signature<sup>™</sup> Series Pivot<sup>™</sup> Series
  - © Cherry MDF
- Maple 🕅 () Oak (H) Rustic Hickory (P) Painted Hardwood
- Rustic Alder L Laminate P PureStyle™





Colt with Amaretto Crème

S CHMR P M

NEW

Morel with Amaretto Crème



S CHMR P (M) NEW

Sahara with Amaretto Crème S CHMR

P (M)





Boardwalk with Amaretto Crème S CHMR





Tundra with Amaretto Crème S CHMR



Colt with Charcoal S CHMR



Morel with Charcoal S CHMR



Sahara with Charcoal S CHMR



Boardwalk with Charcoal S CHMR



Tundra with Charcoal S CHMR



Colt with Toasted Almond S CHMR



Morel with Toasted Almond S CHMR



Sahara with Toasted Almond S CHMR



Boardwalk with Toasted Almond S CHMR



Tundra with Toasted Almond S CHMR



# Heirlooming

Finishing techniques are a great way to give your cabinets a unique look. Heirlooming adds dimension and interest to your cabinets.

Over-sanded edges and profiles expose the underlying wood to create a naturally aged appearance, lending depth and character.



### Matte Sheen (Top portion of door)

Our low sheen top coat is less reflective and absorbs more light, resulting in a softer, more muted look. Available on all stains and glazed stains. Not available on paints or glazed paints.

Satin Sheen (Lower portion of door)

Our timeless original top coat features a moderate sheen which is reflective without being too glossy. Available on all stains, glazed stains, paints and glazed paints.





### **DESIGNER TIP:**

Accessorize your cabinetry with personal touches like these furniture-inspired feet. See more accessory options on page 30.



# PureStyle<sup>™</sup>

Mid Continent Cabinetry<sup>®</sup> Pivot<sup>™</sup> Series offers PureStyle<sup>™</sup> for those looking for the beauty of a paint finish with added durability.

The PureStyle wrapped door and drawer front design solution delivers crisp, clean details and a durable, paint-like finish. The added benefits of color consistency paired with the resistance to scratching, fading and surface water mean PureStyle delivers fashion without the fuss.

Pivot<sup>™</sup> Series



**Cleans Beautifully.** A clean cloth dampened with

a solution of 5% dish soap and 95% water is all it takes to clean PureStyle cabinetry. Dry with a clean, soft cloth.



# **Full Overlay Door Styles**



**Detailed FO** 5-Piece Drawer Front

Detailed FO Slab Drawer Front

# **Partial Overlay Door Styles**



Brawny FO 5-Piece Drawer Front



Brawny FO Slab Drawer Front



Simple FO 5-Piece Drawer Front

Simple FO Slab Drawer Front



Simple PO 5-Piece Drawer Front



Simple PO Slab Drawer Front

# Full Overlay Door Styles



**Dapper FO** 5-Piece Drawer Front



Detailed PO Slab Drawer Front

### White

Coconut

Icy Avalanche

Cloud

Moonstone

Maritime

# Exceptional Finish.

PureStyle features color consistency without the unpredictable variability often seen by various wood types. The surface regularity of PureStyle results in a fashionable, clean-lined aesthetic.

# **DESIGNER TIP:**

(+)

Looking to add a little extra something to your design? Consider a modern, high gloss finish or a grain texture with Mid Continent Cabinetry's specialty laminates.





# **Full Overlay Specialty Styles**






Albany Slab Drawer Front SL High Gloss White

# Dayton Slab Drawer Front SL Arctic Obsidian

### High Gloss Laminate






High Gloss White SL

Matching

Metallic

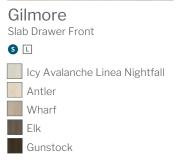
### **Textured Wood Grain Laminates**



- Signature<sup>™</sup> Series Pivot<sup>™</sup> Series
- C Cherry MDF (H) Rustic Hickory (P) Painted Hardwood
- Maple 🕅 () Oak
- Rustic Alder L Laminate PureStyle™







Henning 5-Piece Drawer Front **S** P Icy Avalanche Linea Nightfall Elk

Gunstock

# Wood Grain Laminates





Icy Avalanche Linea Nightfall SLP

Antler SL



Gunstock SLP



Obsidian **S** L




# Organizational Overhaul

Who couldn't use a little help keeping life better organized? Tucked inside Mid Continent Cabinetry® cabinets are a multitude of organizational options just waiting to tidy your Tupperware® and make sense of your mess. With so many Mid Continent Cabinetry® Innovative Options™ to choose from, you can select the right combination for your personal needs. After all, cabinet organization is more than storage — it's peace of mind.

- ▲ SuperCabinet<sup>™</sup>
- B EZ-Org<sup>™</sup> Modular Pull-out Racks
- Wall Refrigerator Pull-out
- Biometric Security Drawer
- B Wood Tiered Cutlery Divider Drawer
- Base Container Pantry Pull-out
- G Base Utensil Pantry Pull-out
- Base Corner Curved Pull-out
- Base Pots and Pans Pull-out
- Lazy Susan Pull-out
- **&** Base Roll Trays
- Base with Roll-out Tray Divider
- Utility Organizer Drop Zone































# **Wood Hoods**

A trend with staying power, wood hoods top many kitchen remodel must-have lists. Whether built-in to seamlessly integrate with cabinetry or designed to stand out as a showpiece, Mid Continent Cabinetry® makes wood hoods for every kitchen.

- Straight Batten Wood Hood
- Canopy Square Wood Hood
- © Square Flat Panel Wood Hood
- Classic Square Wood Hood
- Linear Tapered Wood Hood
- Simple Tapered Wood Hood
- G Shiplap Tapered Wood Hood
- Tapered Wood Hood





















# **DESIGNER TIP:**

Don't settle for just any wood hood. Your designer can create a wood hood that perfectly complements your kitchen.

> Shown: Payson Maple Steam Paint and Kanga Stain, Signature<sup>™</sup> Series

6 ......

25.10

# **Accessories**

Design is in the details which is why Mid Continent Cabinetry® offers an endless array of options to make your kitchen uniquely yours. Don't overlook the power of the small elements in the overall look of your room. You'll find even more options online at midcontinentcabinetry.com.

- A Floating Shelf
- B Finger Pull Hardware
- Compact Drawer Outlet
- Power Pod
- Madeline Foot
- Rain Glass Insert
- G Straight Angle Crown Moulding















Project Planner

Enjoy the journey by using Mid Continent Cabinetry's start-to-finish overview of designing your new room. As always, you designer is here to walk alongside you, offer guidance and help deliver your vision



Visit midcontinentcabinetry.com for more information and inspiration.

midcontinentrycabinetry.com

### Lock In Your Style.

• Browse magazines and websites such as Houzz and Pinterest to select images that reflect your design style.

• Save your favorite door styles, finishes and organizational cabinets and specialty products on the Mid Continent Cabinetry website.

### Assess And Design.

- Obtain accurate measurements for your new space.
- Meet with your kitchen designer to work on design options and layouts.
- Consider your other design components: flooring, countertop, backsplash, lighting, faucets, appliances, wall color, and hardware.
- Develop a budget for your new space.



### Place Your Cabinet Order.

- Secure an installer if your designer is not doing this for you.
- Use this time to prepare meals ahead of time and set up a temporary kitchen space if you are undergoing a remodel.
- Determine tasks to be completed before your cabinets arrive. Be sure to complete everything you need to complete, such as flooring installation, before your cabinets arrive.

# **Enjoy Your Space.**

- Review the care and cleaning information. Discover how to touch up your cabinets.
- Learn how to make adjustments to your cabinet door hinges and drawer guides.
- Enjoy!

# Quality Craftsmanship

### **Protection for** your investment

No matter which series you choose, Mid Continent Cabinetry® provides the best quality cabinet at every price point, all backed by a limited lifetime warranty from the #1 cabinetry manufacturer in the industry.

LIMITED LIFETIME WARRANTY



MASTERB

Mid Continent Cabinetry® is a subsidiary of MasterBrand®, an industry leader that comprises a breadth of quality cabinet brands. Since 1926, the MasterBrand family has earned its reputation as one of America's top cabinetmakers, and Mid Continent Cabinetry has helped MasterBrand achieve this. Beautiful. Functional. Durable. These are the defining qualities of Mid Continent Cabinetry.

# **Standard Construction**

This traditional cabinetry construction features a 1-1/2" wide face frame behind the door and drawer front. Regardless of the door style chosen, a portion of the frame will be visible when the doors and drawers are closed. Available on all Full Overlay and Partial Overlay door styles.

## Cabinet Box

• Top and Bottom: 3/8" Thick furniture board Sides: 1/2" Thick furniture board Back: 3/8" Thick furniture board

### **Cabinet Exterior**

 Sides: matching laminate\* • Wall cabinet top/bottom: Natural Maple laminate Back: unfinished

**Cabinet Interior** Natural Maple laminate

### Drawers

Four-sided, dovetailed, clear-coated hardwood with full extension, Smart Stop™

### Hinges

Fully concealed, 6-way adjustable cup hinge with Smart Stop

**I-Beam Braces** 3/8" Thick furniture board

### **Adjustable Shelf**

3/4" Thick furniture board with Natural Maple laminate and PVC edgebanding

### Toekick

Unfinished furniture board; field-applied Toeboard required

# All-Plywood\*\* Construction Upgrade Available

Ask your designer about construction upgrade options.

- \* Exteriors are laminate that match the color of the face frame, with the exception of Foxhall Green, Serious Gray and Cherry Storm.
- \*\* All-plywood components meet ANSI/HPVA HP-1 standards, and may contain MDF or particleboard.





# MC mid continent. CABINETRY SIGNATURE SERIES PIVOT SERIES

Styles, product availability and construction may vary slightly from those shown in this book due to material availability and/or design evolution. Specifications are subject to change without notice. Customer service is available if your design requires verification of product availability and specifications.

Product photography and illustrations have been reproduced as accurately as printing technologies permit. To ensure highest satisfaction, we strongly recommend you view an actual sample for best color, wood grain and finish representation.

### Mid Continent Cabinetry<sup>®</sup> has a Limited Lifetime Warranty.

For terms and conditions, please visit www.midcontinentcabinetry.com/warranty











Part of the MasterBrand® Family midcontinentcabinetry.com #MidContinentCabinets © 2023 MasterBrand Cabinets LLC All rights reserved.

1100349920 2023-08/WA/8M